AIPHONE



Video Multi-Tenant System

GT system is ideal for large scale residential Style mixed with IP technology. Enable



5,000

Aiphone's multi-tenant system can now serve up to 5,000 residences.

- Install one system for housing complexes with multiple buildings.
- Cover a building with more than 500 units with one system.



Designed to be even easier to use. **P**05

- •Tenant station features a clear 7-inch display.
- •Compact and intuitive functional design.



IP and NFC technologies enable effective management.

- Building management from anywhere via IP network connection.
- Built-in NFC reader for easy programming and tenant management.



developments with multiple buildings. creation of new solutions.



Multi building development



Large scale residential building



Gated community/ Villa



Tenant Station

7-inch display (GT-1C7)

- High-resolution, 7-inch display makes visitors easy to recognize.
- Functional design, intuitive control: illuminated easy-to-see buttons for door release and communication during calls from entrances.



Wide / Zoom & PanTilt



• Panoramic Wide Angle View

To provide effective security, GT System features a wide angle camera that enables you to see a clear panoramic view. Easily see and identify visitors standing on the sides and people of all heights.



Wide Image



PanTilt Image (GT-1C7, GT-2C only)



Loom Image



Door release

• Confirm the visitor and surroundings then open the entrance from inside.





Selection of tenant stations for all needs



GT-1C7 Color display tenant station • 7-inch display • Hands-free



GT-1M3 Color display tenant station • 3.5-inch display • Hands-free



GT-2C Color display tenant station • 3.5-inch display • Picture memory • Optional individual door station • Optional handset (GT-HS)







GT-1D Audio tenant station • Handset

7-inch

Entrance Station

All-in-one type / Module type

All-in-one type GT-DMB-N



Panoramic view angle & clear color image



- 170° angle wide view camera.
- White light LED illuminates automatically in low-light conditions.

Optional security camera for more security



• Connect an additional CCTV camera. You can select one of the cameras placed at the entrance for monitoring. This allows you to confirm visitors from various angles, thus enabling the prevention of intrusion by suspicious individuals.

NFC Reader



- Use the NFC reader or access codes for lock control.
- The NFC reader can also be used for programming the system. (→P.09)

2 panel styles

- 2 styles to choose from: All-in-one type or Module type.
- Module type allows audio only and other configurations.



All-in-one type

Module type

Guard Station



3.5-inch display

- Easy operation for all guard functions.
- Video monitoring of entrance stations.

Wide / Zoom & PanTilt

- See the 170° wide view video from the entrance stations.
- Use zoom and pantilt functions for a detailed view.

Reception mode function

• Using this function, all entrance station calls are automatically transferred to the guard station, giving the security guard the ability to screen visitors.



Can connect an individual video door station (JO-DV)

• Automatic LED illuminator for low light conditions.



System Variation

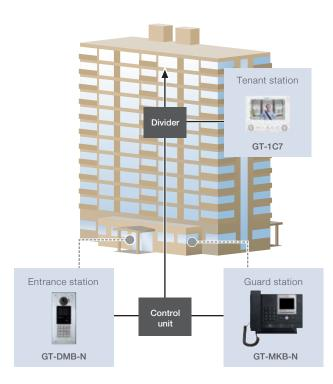
Single building system

· Ideal for small- and medium-size residential buildings.

·Audio only configuration also possible.

Maximum Capacity

	Tenant building / section				
	Standard system Expanded syst				
Entrance station	5	16			
Guard station	2	4			
Tenant station	48*1	500			



*1: Up to 100 GT-1D audio tenant stations can be connected when configuring a standard audio only system.

5,000

Multi building system

•Install one system for housing complexes with multiple buildings.

- •Cover a building with more than 500 units with one system.
- •Building management from anywhere via IP network connection.
- ·Audio only configuration for tenant buildings also possible.

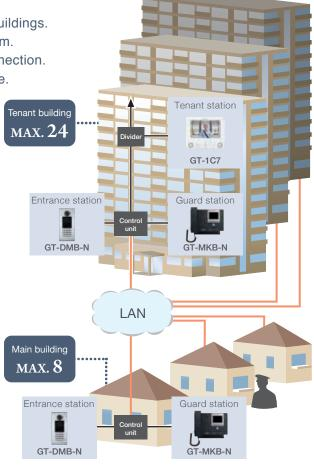
Maximum Capacity (Number of stations are per building / section)

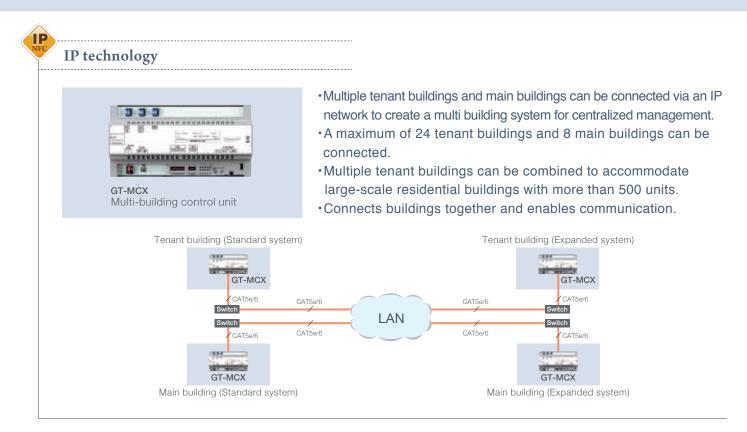
	Tenant buildi	ng / section	Main building / section		
	Standard Expanded system		Standard system	Expanded system	
Entrance station	4	15	4	15	
Guard station	1	3	1	3	
Tenant station	48	500			

Total maximum capacity

(Total for tenant building / section and main building / section)

Entrance station	480
Guard station	96
Tenant station	5,000





IP

System programming and NFC technology

Easy system setting on a PC or Android mobile device

- Settings can be made from a PC or Android mobile device by using GT Setup Tool.
- Supported OS:Windows 7, 8.1, 10.*1
- Supported Android OS version: Android 5.0 and greater.
- *1: For operating systems not listed, please contact your Aiphone dealer.



GT Setup Tool for Windows

GT Setup Tool for Android

Uploading the setting data

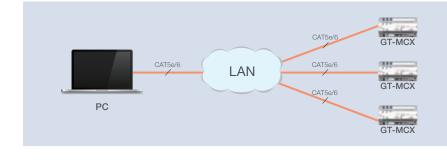
Uploading using an Android mobile device for GT-DMB-N, GT-DB-VN, GT-MKB-N, GT-BCXB-N (W/NFC reader)

Connecting a unit to a PC via USB





Uploading using a network connection



Installation example

e.g. 4 Tenant buildings (4 Entrance stations, 4 Guard stations, 1,060 Tenant stations) 2 Main buildings (2 Entrance stations, 6 Guard stations)

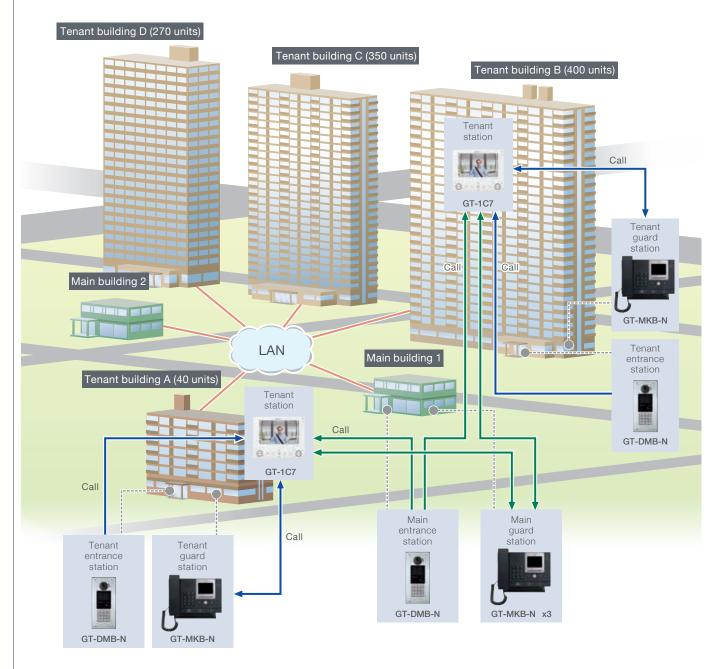
- · Can be configured as a single system without creating separate systems for each building.
- · Connect buildings through an IP network. Ideal for large sites with long distances between buildings.
- · The main building can communicate with all tenant buildings.

Proposed system:

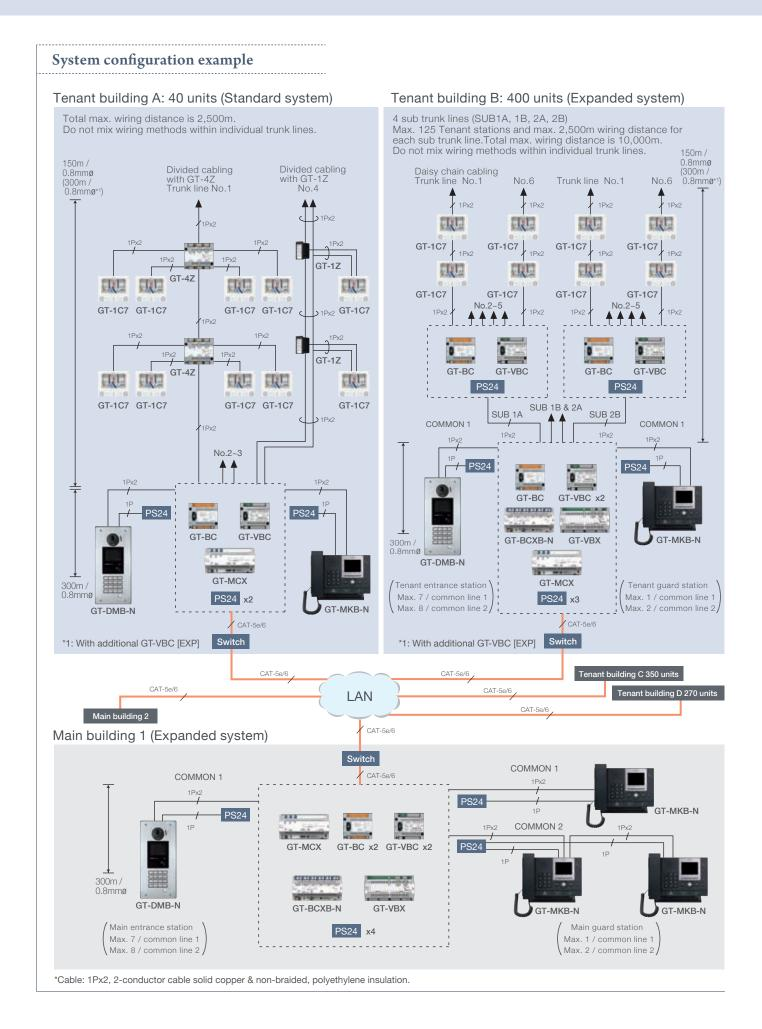
1 Standard system, 3 Expanded systems in tenant buildings.

2 Expanded systems in main buildings.(Maximum capacity \rightarrow P.08)

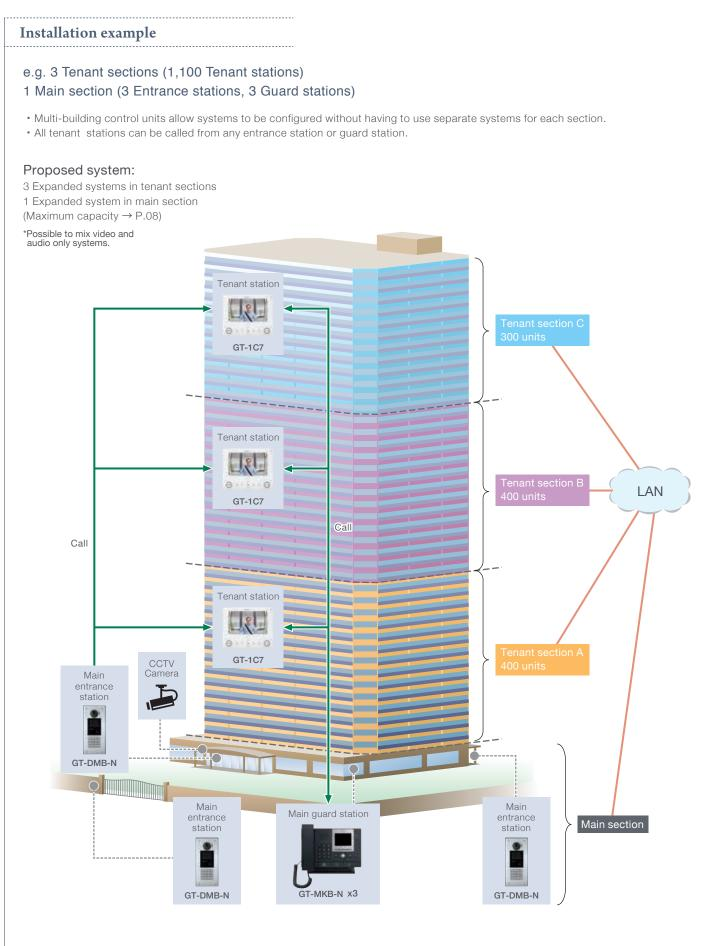
*Possible to mix video and audio only systems.



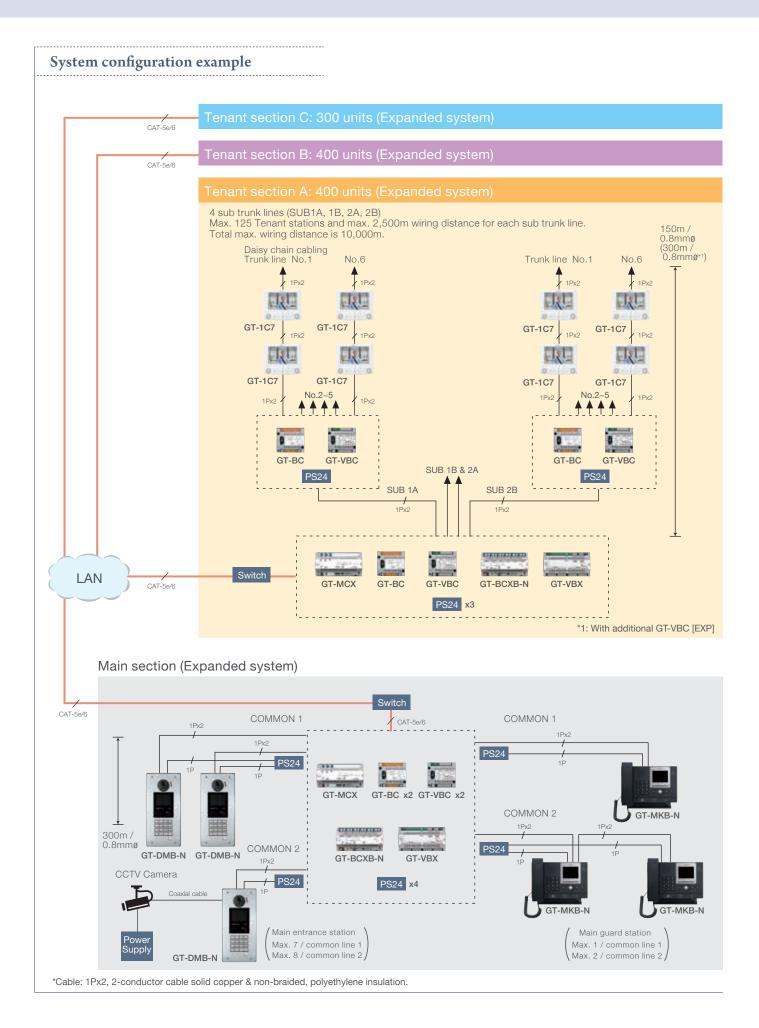
Tenant building A, B, C, D: In the above example, tenant buildings mean residential buildings and towers. Main building 1 & 2: In the above example, main buildings mean buildings such as security centers and administrative offices.

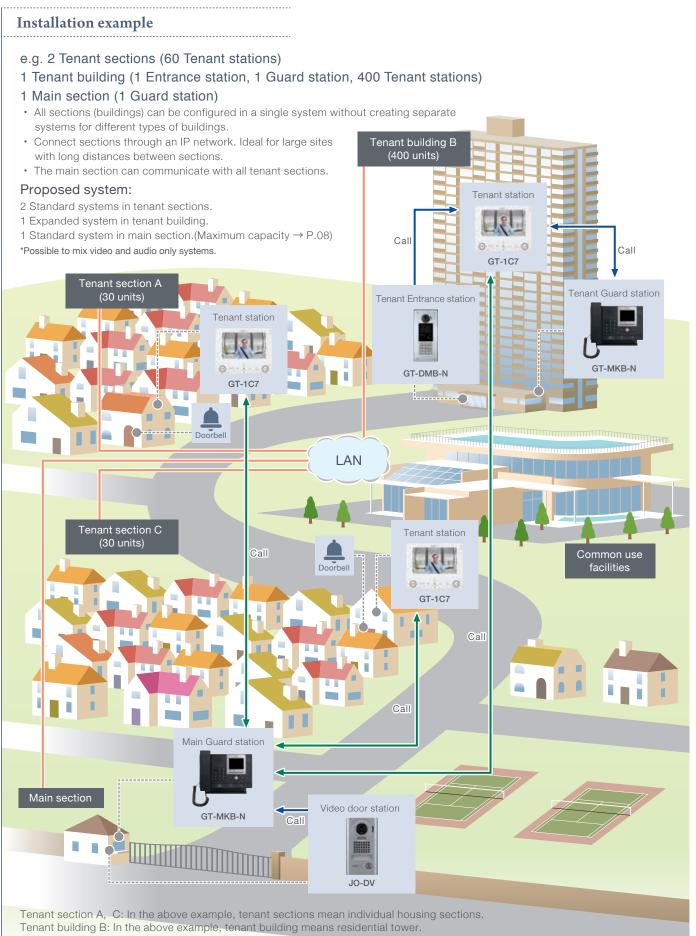


Large Scale Residential Building (more than 500 units)

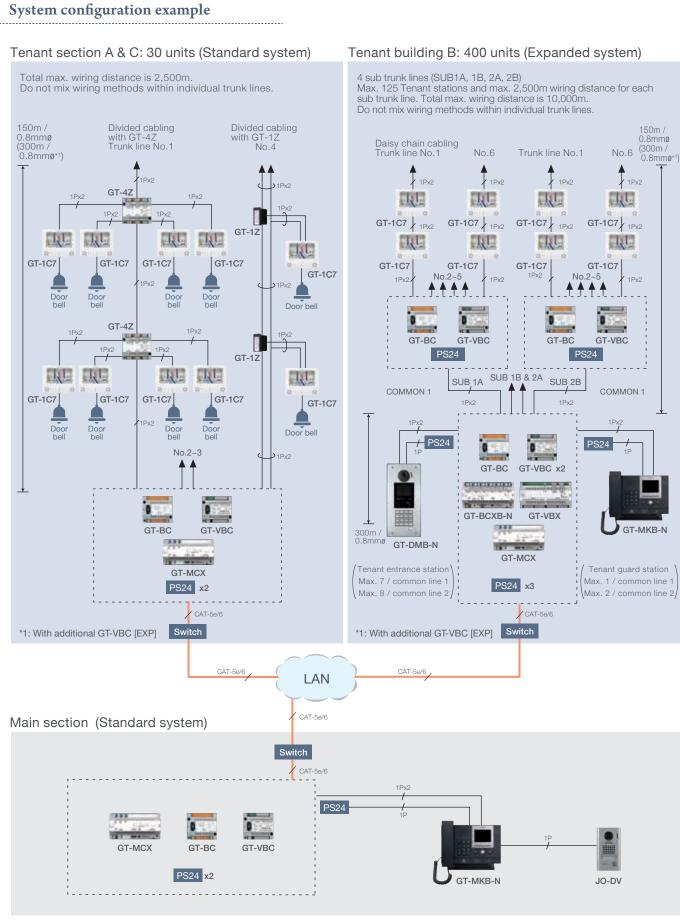


Main section: In the above example, main section means lobby and main entrance.



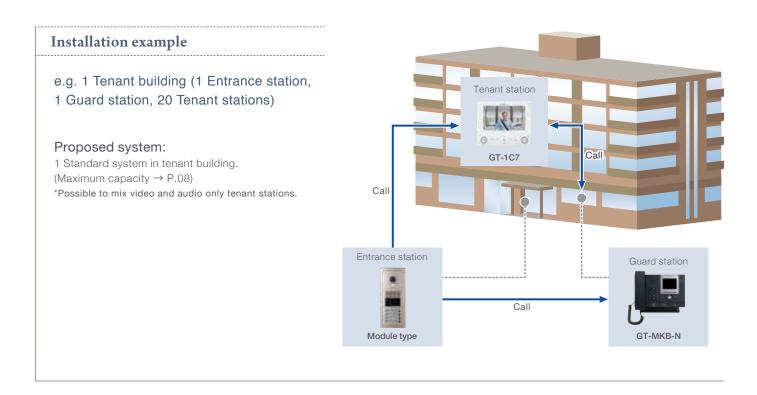


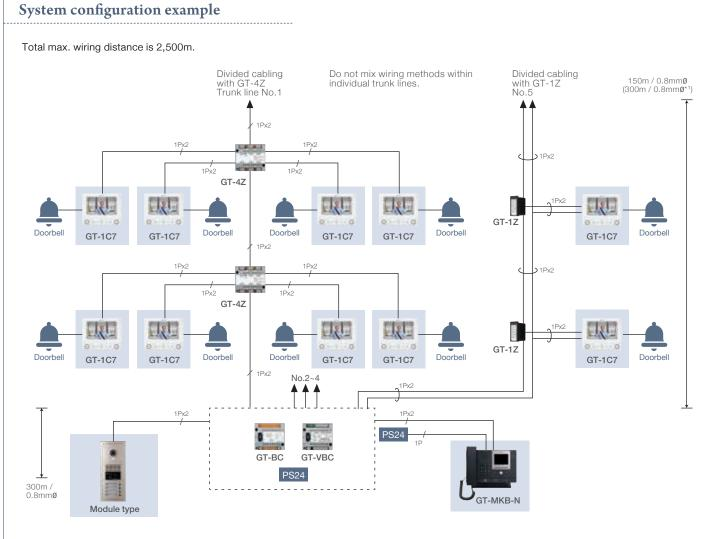
Main section 1: In the above example, main section means buildings such as security centers and administrative offices.



*Cable: 1Px2, 2-conductor cable solid copper & non-braided, polyethylene insulation.

Small Residential Building (e.g. 20 units)

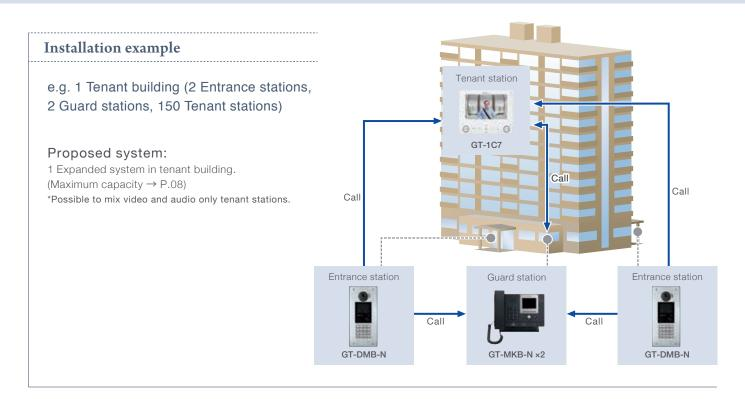




*Cable: 1Px2, 2-conductor cable solid copper & non-braided, polyethylene insulation.

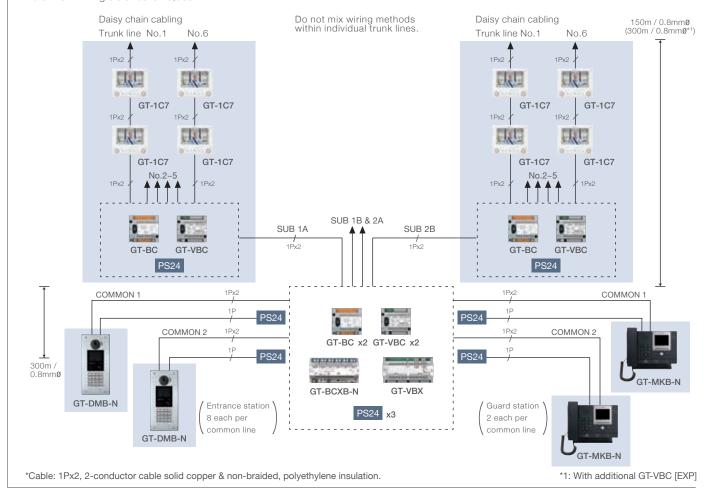
*1: With additional GT-VBC [EXP]

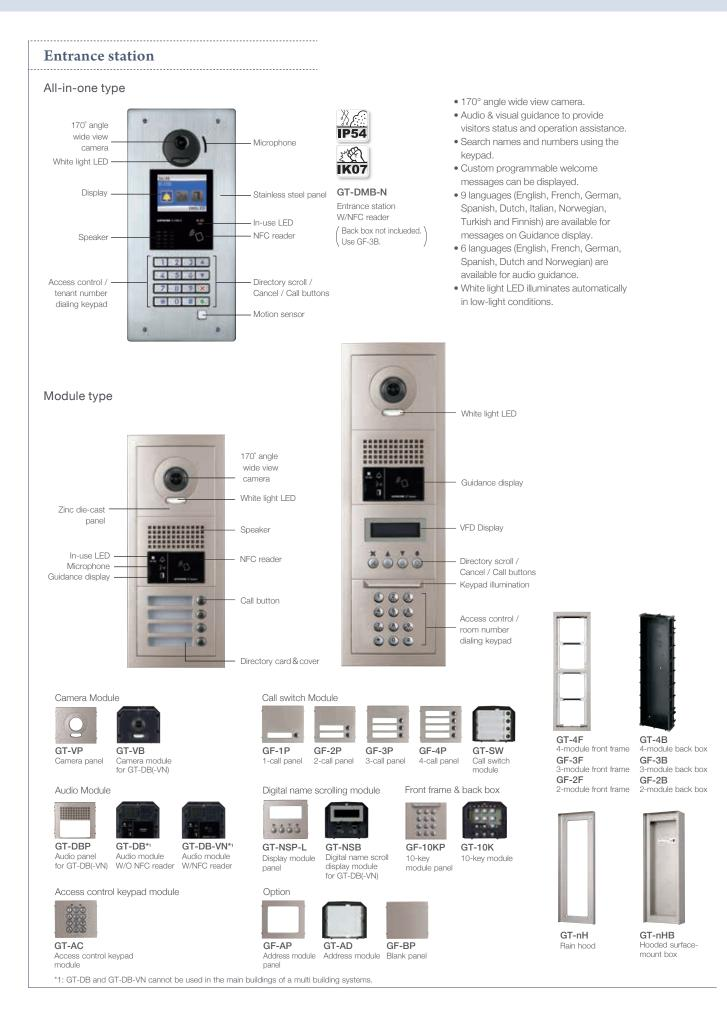
Medium-Size Residential Building (e.g. 150 units)



System configuration example

4 sub trunk lines (SUB1A, 1B, 2A, 2B) Max. 125 tenant stations and max. 2,500m wiring distance for each sub trunk line. Total max. wiring distance is 10,000m.









Door station

Video door station for GT-2C



JK-DA Wide / Zoom & PanTilt video door station, surface mount

Door station for GT-2C



GT-D Audio only door station, surface mount



JK-DV Wide / Zoom & PanTilt Vandal resistant video door station, surface mount

JK-DVF Wide / Zoom & PanTilt Vandal resistant video door station, flush mount

C

Video door station for GT-MKB-N



JO-DV Vandal resistant video door station, surface mount

Option



GT-RY External signaling relay for entrance light, external buzzer

AC-10S

kevpad.

Access control

surface mount

IP54



IP54



AC-10F Access control keypad, flush mount



AE7090220B AE7090220G AE7090210B AE7090210G AIPHONE approved product wire

Tenant station



Color display tenant station





GT-2H Color display sub tenant station





GT-1M3 Color display tenant station



GT-1A Audio tenant station



GT-1D Audio tenant station

Control units

Control units









GT-BC Bus control unit GT-VBC Video bus control unit, expander video control

c GT-4Z 4-way video video control junction unit

GT-1Z Video 1-zone divider

Expanded control units



Multi-building

control unit



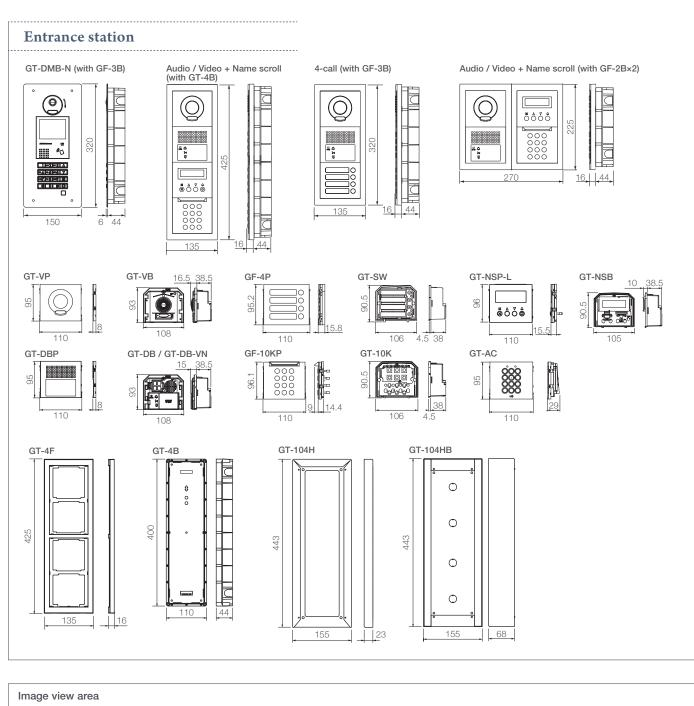


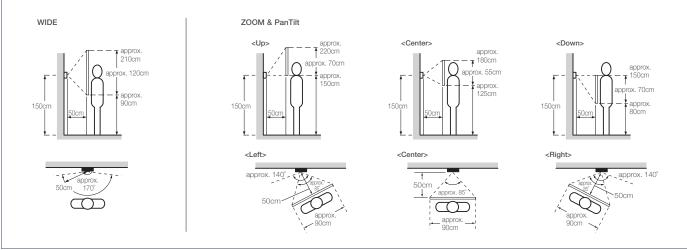
GT-VBX Expanded video bus control unit

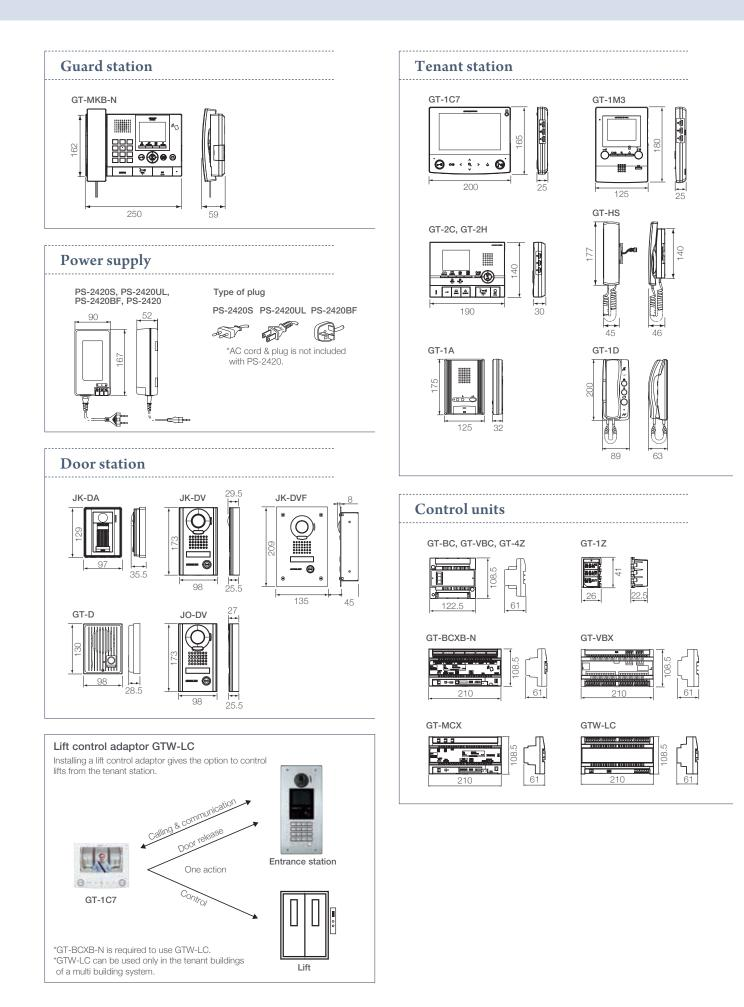
Lift control adaptor



GTW-LC Lift control adaptor







Number of system components according to system type

Number of necessary control units at maximum tenant station and common equipment capacity.

					Max. Entran	Max. Entrance stations		
	Building / Section type	System type	VIDEO / AUDIO	Max. Tenant station			<u> </u>	
					GT-DMB-N	Module type	GT-MKB-N	
		Standard	VIDEO	48*1	5		2	
Single building system	Tenant building	Stanuaru	AUDIO	100 * ²	5		2	
(Max. 500 units)		Expanded	VIDEO	500 *1	16		4	
			AUDIO	500	1	6	4	
		Standard	VIDEO	48*1	4	4	1	
	Tenant building	Standard	AUDIO	100	4	4	1	
Multi building	(Max. 24 buildings)	Fundad	VIDEO	500 *1	15		3	
system (Max. 5,000 units)		Expanded	AUDIO	500	1	5	3	
	Main building	Standard	VIDEO	×	4	×	1	
*Number of stations, units and power			AUDIO	×	4	×	1	
supply are per building.	(Max. 8 buildings)	Europei de d	VIDEO	×	15	×	3	
-		Expanded	AUDIO	×	15	×	3	

Examples of m	ulti-building syst	tem confi	guratio)ns				
	Building /	System	VIDEO /	/IDEO / Tenant	Entrance	Entrance stations		
	Section type	type	AUDIO	station*1	GT-DMB-N	Module type	GT-MKB-N	·
		A:Standard	VIDEO	40	1	_	1	
	4 Tenant buildings	B:Expanded	VIDEO	400	1	—	1	
Multi building development	4 Tenani bullunga	C:Expanded	VIDEO	350	1	—	1	
(P10)	!	D:Expanded	VIDEO	270	1	—	1	·
	0 Main buildinga	1:Expanded	VIDEO	_	1	—	3	
	2 Main buildings	2:Expanded	VIDEO	_	1	—	3	
	Total			1060	6	0	10	
		A:Expanded	VIDEO	400	—	_	—	
Large scale residential building	3 Tenant sections	B:Expanded	VIDEO	400	—	—	—	
(P12)		C:Expanded	VIDEO	300	_	—	—	
	1 Main sections	Expanded	VIDEO	_	3	—	3	
	Total			1100	3	0	3	
		A:Standard	VIDEO	30	_	—	_	
Gated community / Villa	3 Tenant buildings / sections	B:Expanded	VIDEO	400	1	—	1	
(P14)	5001013	C:Standard	VIDEO	30	-	—	_	
	1 Main sections	Standard	VIDEO	_	-	_	1	
	Total				1	0	2	

Rue cont	rolunito	Expanded by	control units	Multi building	Power supply	Lift control
Bus control units		Expanded bus control units		control unit		adaptor
		CITE COLUMN			Š,	100
GT-BC	GT-VBC	GT-BCXB-N	GT-VBX	GT-MCX	PS-2420	GTW-LC
1	1 * ³	—	—	—	8	×
1	_	_	_	_	8	×
 6	6 * ³	1	1		27	0
 6	_	1	_	_	27	0
1	1	_		1	7	×
1	_			1	7	×
6	6	1	1	1	26	0
 6	_	1		1	26	0
1	1		_	1	7	×
1	_	_	_	1	7	×
 2	2	1	1	1	22	×
2	_	1	—	1	22	×

*1: Please use a necessary number of GT-4Z / GT-1Z according to system design needs.
*2: Up to 100 GT-1D audio tenant stations can be connected when configuring a standard audio only system.
*3: The number of necessary units varies according to system size.
*Please follow installation manual when designing your system.

Bus contr	rol units	Expanded bus	control units	Multi building control unit	Power supply
GT-BC	GT-VBC	GT-BCXB-N	GT-VBX	GT-MCX	PS-2420
1	1	0	0	1	4
5	6	1	1	1	9
5	6	1	1	1	9
4	5	1	1	1	8
2	2	1	1	1	7
2	2	1	1	1	7
19	22	5	5	6	44
5	5	1	1	1	7
5	5	1	1	1	7
4	4	1	1	1	6
2	2	1	1	1	8
16	16	4	4	4	28
1	1	0	0	1	2
5	6	1	1	1	9
1	1	0	0	1	2
1	1	0	0	1	3
8	9	1	1	4	16

*1: Please use a necessary number of GT-4Z / GT-1Z according to system design needs. *Please follow installation manual when designing your system.

Distributed by :

GT(E)1701A

All rights reserved. All statements valid at time of printing. The design and specifications are subject to change without notice for improvement.

Deming Prize Deming Medal USA-0291 Corresponding product: Standard product: Order product Order ActOrPT Development Center

> Printed in Japan (E) QB59022AWZ

